Moulton Parish Council Community Emergency Plan

Date of Document:	22.08.23		
Version number:	V1	Author:	JK
Review Date:	August 2025		

AMENDMENT RECORD

	Summary	Date	Author
1			
2			
3			
4			

DISTRIBUTION LIST

Electronic Copies	Email	Date
Joint Emergency Planning Unit (JEPU)	Suffolk.Emergency.Planning@suffolk.gov.uk	
Hard Copies		
Parish councillors		
Redacted Version		
www.moulton.onesuffolk.net		
www.suffolkresilience.com/prepare-your-		
community		

Introduction

Moulton is a village between Bury St Edmunds and Newmarket with approximately 414 properties and 1,033 residents.

Activation In the event of an emergency impacting the parish, the following people, when safe to do so, will form an emergency coordination group to assess the impacts of the incident, activate the plan, coordinate the local response, inform, and support residents as far as is practical;

Name	Address	Telephone	Mobile Number	Designated role
		Number		

In the event of any local emergency, if there is **ANY threat to life**, **dial 999** and alert the emergency services (Police, Fire, or Ambulance) immediately. If there is no perceived threat to life, but you have **information** that may help the emergency services, **dial 101**.

Office hours;

West Suffolk: 01284 763233

Out of hours;

West Suffolk: 01284 763252

Ensure that the call taker has your CEPG Name, caller's name and appropriate contact details and request the Joint Emergency Planning Unit Duty Officer (EPDO) is notified.

PLEASE NOTE: In a widespread incident the EPDO is a single point of contact and may be supporting the wider local authority response across the County and may not be able to respond to you immediately.

***** Insurance

The Community Emergency Planning Group (CEPG) and CEPG volunteers will be covered by the relevant Local Authority's insurance under the following circumstances;

- The local authority has requested you activate your CEPG and plan.
- The CEPG volunteers are registered with the CEPG.
- The CEPG and volunteers, are under the direction of a local authority member of staff (This can be remotely), and the local authority receives regular updates of task progress / issues arising from the CEPG.
- They only carry out the actions / activities that have been authorised by the local authority.
- A record of the activities undertaken and volunteers employed in those tasks is maintained by the CEPG.
- Activities they have been asked to undertake must be commensurate to their skills and competency.
- Appropriate dynamic risk assessments are carried out.
- The use of motor vehicles is not covered by the local authority's insurance and it is the responsibility of the individual to ensure that they have adequate and appropriate cover.

If you undertake activities that are not authorised by the local authority, then you need to determine whether your local Parish / Town Council's insurance policy covers these activities.

11th February 2021 – Insurance for volunteers – information from CAS

Providing they are acting under the directive and auspices of the Parish Council your volunteers will be covered for all activities other than use of motorised vehicles (e.g. tractor to move fallen trees) when they would have to check with their own motor insurer.

Emergency Rest Centre

The designated Emergency Rest Centre for Moulton is Moulton Village Hall.

Appendices

Appendix A - Introduction - Risks

Appendix B – Activation

Appendix C – Risk Areas

Appendix D - Roles & Responsibilities

Appendix E – Key Contacts

Appendix F - Resources

Appendix G – How to use the Moulton defibrillator

Appendix H – Debrief form

Appendix I – Moulton Community Emergency Group Activation Form

Appendix J – Initial Key Information Report

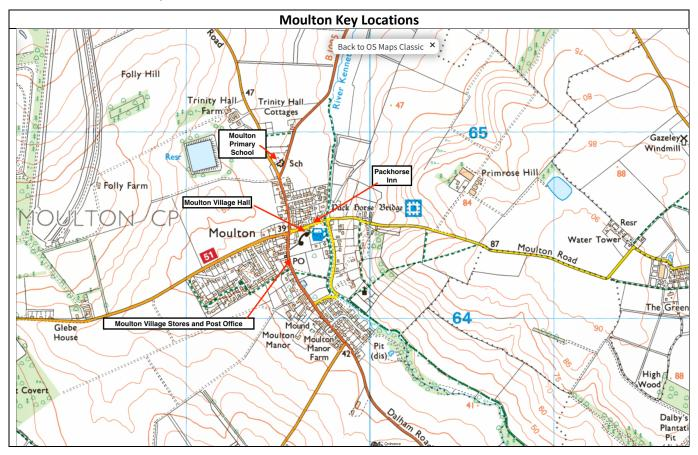
Appendix K – Example CEPG Emergency Meeting Agenda

Appendix L - Risk Assessment Form

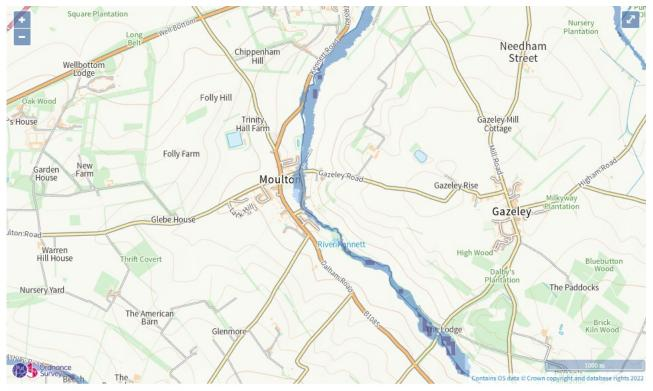
Appendix M - Incident Log

Introduction - Risks

Moulton Parish Boundary

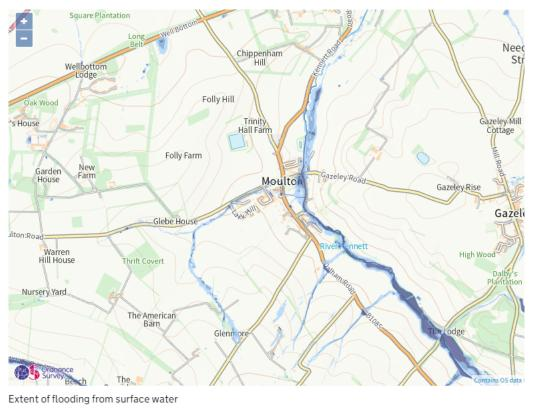


Flood risk map - Extent of flooding from the River Kennett - highest risk areas in dark blue



Extent of flooding from rivers or the sea







Environment Agency Flood Risk:

Rivers and sea - very low risk Surface water flooding – high risk

Appendix B

Activation

The Community Emergency Plan will be activated and the Community Emergency Group convened in one of two ways:

- At the request of the Emergency Services/Local Authorities or
- Where any member of the Group becomes aware of an arising Emergency or Community situation which is likely to affect residents within the Parish/Town area

In either case, once the plan is activated, the CEPG will liaise with the District Emergency Planning Officers in office hours/JEPU Duty Officer out of hours to fully appraise them of the situation.

Contact details are in Appendix E and activation letter in Appendix H

The Emergency Services/Authorities which may request the activation of the Community Emergency Group are as follows:

- The Police
- Fire and Rescue Service
- Environment Agency
- Members of Suffolk County Council Joint Emergency Planning Unit (JEPU)
- West Suffolk Council
- Suffolk County Council

Activation criteria include:

- Actual or threatened injury or loss of life, particularly if the threat is increasing or extensive
- Actual or threatened damage to property, particularly if the threat is increasing or extensive

- The causation is spread geographically, not located at a single property
- Having been requested to do so by the Emergency Services

On being activated the Group should convene a meeting to discuss the nature of the incident, potential or actual impact on the community and the community resources required.

A sample agenda for the initial meeting is at Appendix H

The Community Emergency Group should ensure that all key actions/decisions taken by the Group are recorded.

A sample log page is at Appendix H

Appendix C

Risk Areas (as appropriate to be carried out and held by Parish Council/CEPG.)

An assessment of the incident severity should be undertaken as quickly as possible. It is of the highest importance to ensure that no one puts themselves at risk whilst this assessment is being undertaken. The objective of this type of assessment is to determine whether there is a need to activate your plan, 'watch and wait' or remain in a 'business-as-usual' state.

Generic Risk Assessment

Whatever role individuals undertake appropriate and where necessary dynamic risk assessments should be carried out, prior to the task, to ensure all volunteers are not exposed to any unnecessary risks.

Consideration of appropriate personal protective equipment should be undertaken e.g. reflective jacket, suitable footwear, checking in, working in pairs etc. **AT NO POINT SHOULD ANYONE PUT THEMSELVES, OR OTHERS AT RISK OF DANGER**.

Risk Assessments are a continuous process and should reflect the changes in circumstances e.g. incident duration, feeding or providing overnight accommodation.

To carry out a risk assessment, you need to firstly identify what the hazards are and then look at the risks associated with those hazards.

Samples of activation letter and risk assessment form on Appendix H

Risks	Impact on community	What can Community Emergency Group do to prepare?
Flooding: Surface Water run off Ground Water	 Flooding of local streets Blocked Access Damage to property 	 Sign up to Flood Warning Direct as a CEPG with the Environment Agency Encourage residents to improve home flood defences and sign up to Flood Warning Direct as individual households https://www.gov.uk/sign-up-for-flood-warnings Identify local shelters should residents need to evacuate their properties Work with local emergency responders to see if you or they can help with distribution of flood warnings and any evacuation and rest centre establishment required
Loss of Utilities	Total loss of electricity/water/ gas supply	 Check on vulnerable people in the village Liaise with UK Power Networks/Anglian Water

Roads Blocked	Inability to access or exit village	 Local Farmers with tractors and chainsaws etc SCC Highways
Severe Weather	Casualties Damage to property Blocked roadway	 First aid and check vulnerable people Liaise with Local Authority, make area safe. Organise urgent local road clearance.
Pandemic	Difficulty obtaining food and prescriptions for residents who are ill or having to isolate Loneliness from enforced isolation	 Identify vulnerable people including the elderly, ill, families with young children Distribution of food Set up a system of volunteers to pick up food and medication. Set up a WhatsApp group for volunteers Encourage 'neighbourliness'. Ask people to check up on residents who live alone or are self-isolating and their own next-door neighbours. Make residents aware of what help is available in the village using a variety of methods – noticeboards, flyers, Moulton Facebook page, Parish Council website Prepare a list of volunteers willing to help in an emergency

Any other emergencies will be dealt with by Emergency Services for which plans are already in place.

Appendix D

* Roles and Responsibilities

The role of the CEPG is to organise the activities during an emergency by assessing the situation, mobilising the appropriate local resources to support the community and maintaining links with the emergency services, the local authority and other responding organisations. Typical tasks associated with this may include the following roles:

Community Coordinator(s)

Members of the CEPG may be allocated areas, supported by other volunteers. Their role is to coordinate supporting volunteers doing tasks such as warning and informing, snow clearance or supporting vulnerable people, helping in a rest centre. Full contact details of the Community Coordinators should be placed in the key contacts directory

Rest Centre Coordinator

The person(s) undertaking this role should have attended a local authority run rest centre course and is/are responsible for maintaining the safety and welfare of those residents and volunteers using the rest centre and should be in accordance with the local authority procedures. The Local Authority must be advised when a rest centre is provided so as to provide appropriate support at the earliest opportunity. Full contact details of the Rest Centre Coordinators should be placed in the key contacts directory. All the forms necessary for running a rest centre can be found on the SRF website https://www.suffolkresilience.com/prepare-your-community-emergency-planning-resources

Appendix E

Key Contacts

Useful Contacts

Name	Role	Contact Number	Mobile number
Moulton Village Hall	Stuart Wright Village Hall Manager	07821 394479	
Suffolk Police	Emergency	999	
Suffolk Police	Non-emergency	101	
Wickhambrook		01440 820140	
Surgery			
Environment Agency	Floodline	0845 988 1188	
Environment Agency	Hotline	0800 807060	
UK Power Networks	Electricity	0800 3163105	
UK Power Networks	Power cut	105	
National Grid	Overhead electricity	0800 404090	
	lines issues		
Anglian Water	Water Supply	0800 771881	
Cadent	Gas	0800 111999	
Suffolk Constabulary		01473 613500	
Suffolk Fire & Rescue		01473 260588	
West Suffolk Hospital		01284 713000	
NHS Direct		111	
West Suffolk Council		01284 763233	
	Out of hours	01284 763252	
Suffolk Highways		0345 6066171	
Suffolk County		0345 606 6067	
Council		0345 606 6171	

Appendix F

Resources

Key Buildings

Function	Location	Point of Contact	What3words
Moulton Village Hall	Moulton Village	Village Hall Manager	addicted.scorched.snuck
	Hall, Bridge St,	villagehallmoulton@gmail.com	
	Moulton	Tel: 07821 394479	
	CB8 8SP		
Moulton Village Stores	The Street,	01638 750242	radiates.thankful.cubs
and Post Office	Moulton, CB8		
	8RZ		
The Packhorse Inn	Bridge St,	01638 751818	schools.bluffing.expand
	Moulton, CB8		
	8SP		
Moulton Primary School	School Road,	01638 750236	remarks.friends.wired
	Moulton, CB8		
	8PR		

Local Skills , Community Volunteers and Resources

Skill/resource	Who	Address	Phone number
Local Resources			
Resource	Location	Con	tact
Tree Surgeon	JPM Tree Services, Higham	Jamie N	Лurrow
		07427 5	502504

Neighbouring CEPG or Parish / Town Council

CEPG / Parish/ Town Council Name Cor	ntact Details
--------------------------------------	---------------

Appendix G

How to use the Moulton defibrillator



The Moulton defibrillator is located in a secure cabinet outside Moulton Village Hall (CB8 8SP). It is a portable device which gives an electric shock to the heart through the chest wall to someone who is in cardiac arrest. Anyone can use it and no training is necessary.

If a person is unconscious and not breathing normally, dial 999 immediately. The operator will give you the access code to the defibrillator. If possible, send someone to fetch the defibrillator and start CPR. CPR stands for cardiopulmonary resuscitation and involves giving chest compressions by pressing up and down on the casualty's chest to help pump blood around the body when the heart can't. The 999 operator will tell you how to give CPR.

Once you have the defibrillator, switch it on and the follow the spoken instructions. You will need to put pads on the casualty's chest. Pictures on the pads will show you where to put them. The defibrillator will then detect the heart's rhythm and tell you whether or not you need to press the button to deliver a shock.

Continue with CPR until the ambulance service arrives or the casualty regains consciousness.

Appendix H

Debrief form

Debrief (to be carried out post-event by **Parish Council/CEPG** (Supported where practicable Joint Emergency Planning Unit)

EXAMPLE OF DEBRIEF AGENDA

Area of Response	What Went Well	What Could be Improved
Notification/Alerting Issues		
Warning - Responding Agency and Public Issues.		
Activation of Plan		
Response Activities		

Training	
Capability	
Communications Issues	
Media Response Issues	
Recovery Issues	
Recommendations	

Appendix I

Moulton Community Emergency Planning Group Activation Form

From: [Name of LA Officer requesting activation] To: [CEPG]

Date: Time of Request: XXX

Please confirm receipt by telephoning the XXX (Local Authority) ECC on [telephone number]

If there is **ANY threat to life**, **dial 999** and alert the emergency services (Police, Fire, or Ambulance). If there is no perceived threat to life, but you have information that may help the emergency services, please **dial 101**.

The Moulton Community Emergency Plan has been activated on behalf of XXXX as a result of a Major Incident/local incident at [location] on [date].

The Moulton CEPG is now covered by Suffolk County Council's liability insurance providing that the following conditions are met:

- The Local Authority has requested that you activate the CEPG and your plan. The CEPG is only authorised to carry out the following tasks
- The CEPG operates under the direction of the Local Authority (can be remotely) and the Local Authority requires regular updates on the situation, progress of task and any issues arising from the activation.
- The action or activity is approved by the Local Authority.

Appendix J

Initial Key Information Report

A. Major Incident Declaration	Yes / No	Time declared	Lead Agency			
B. Location (Where?)	Location by grid reference or postcode, including road or geographic area.					
C. Nature of Emergency (What has happened?)	What has caused the problem? How has it happened? Are there any secondary hazards to be considered?					

D. Affected Area Scale or extent of affected area	Are there areas that require evacuation? Are these areas residential or commercial?						
E. Time (When did it happen?)							
F. Wind Direction	Blowing from:		Blowing to:		Wind Speed:		
obtainable from the Met Office							
G. Casualties How many & where are they?	How many people are homeless or require evacuation. Who they located? Do any have any disability problems?					n. Where are	
H. Locations access routes							
I. Locations of Forward Control Point / Tactical Coord Group /	FCP		TCG		SCG		
Strategic Coord Group							
J. Evacuation (Has evacuation taken place, where are the	Is Evacuation in progress?		Evacuation likely?	Estima evacue			
evacuees? How many people involved? If not, is evacuation likely?)	The state of the s						
K. Warning and Informing (Contact Comms staff. Confirm	SCC Comms		District / Borough Comms				
which agency is leading on messages to the Media?)							
K. Community Emergency Planning Group (CEPG)	Contact name	0	rganisation	Time		Contact details	
Is a CEPG available to assist?							
L. Any other relevant information	Are there other Local Authority resources that might be required e.g. building control, environmental health or protection, road closure?						

Appendix K

Example CEPG Emergency Meeting Agenda

Date: Time: Location: Attendees:

1. What is the current situation?

You might want to consider the following:

Location of the emergency. Is it near:

- A school?
- A vulnerable area?
- A main access route?

Community Name: Moulton	Plan dated: 22.08.23
Type of emergency:Is there a threat to life?Has electricity, gas or water been affected?	
Are there any vulnerable people involved? • Elderly • Families with children • People with disabilities • Non English speaking people	
What resources do we need?Food?Off-road vehicles?Blankets?Shelter?	
2. Establish contact with the local authority/ emergency services?	
3. What support can we offer to the local authority/emergency services?	
4. What actions can safely be taken?	
5. Who is going to take the lead for the agreed actions?	
6. Any other issues?	Appendix L

CEPG Risk Assessment Form

Location								Review date:		
Risk Assessors Name:					Job ti	Job title:				
Task / Hazard Identified	No of p	ersons a	t risk	What is risk?	Risk	Risk rating				
					1	L	Risk	Action to remedy		
Impact multiplied by Likelihood = Risk Rating: 16 = Very High, 8-12 = High, 4-6 = Medium, 0-3 = Low										

identified as High or Very High that cannot be readily or easily mitigated or excluded must be considered as a potential reason to look at alternative premises. Any such risks so identified need to be bought to the earliest attention of the LA H&S Officer for their professional consideration / advice.

	P 22	-£12		Appendix M
INCIDENT LOG	(Nature of incident)	NAME	DATE	 SHEET No

No.	Time	Name	Information	Done